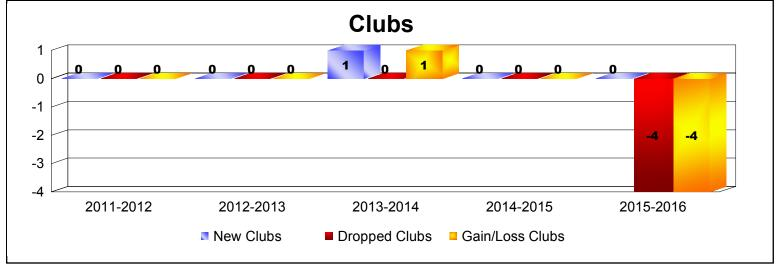
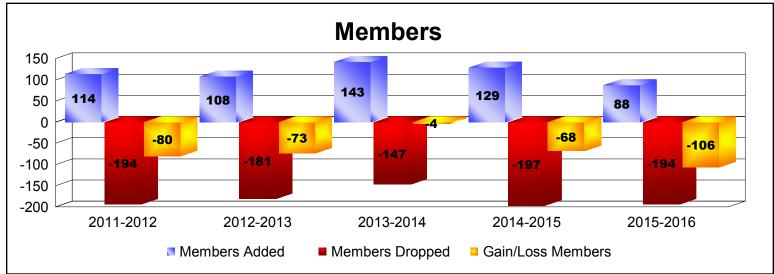
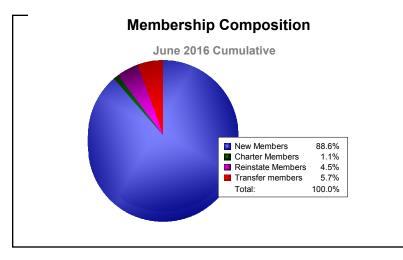
District 31 O

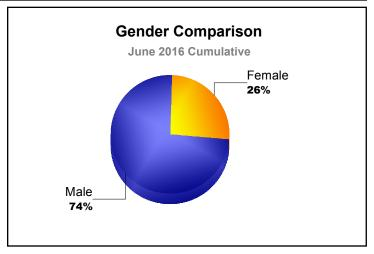
As of June 2016 Cumulative

Year	New Clubs	Dropped Clubs	Gain/ Loss Clubs	New Members	Charter Members	Reinstate Members	Transfer Members	Total Member Added	Total Members Dropped	Gain/ Loss Members
2011-2012	0	0	0	99	0	7	8	114	-194	-80
2012-2013	0	0	0	87	0	8	13	108	-181	-73
2013-2014	1	0	1	109	21	3	10	143	-147	-4
2014-2015	0	0	0	118	1	4	6	129	-197	-68
2015-2016	0	-4	-4	78	1	4	5	88	-194	-106
Average	0	-1	-1	98	5	5	8	116	-183	-66









MBR0065 Page 1 of 1 9/15/2016 10:45:10AM